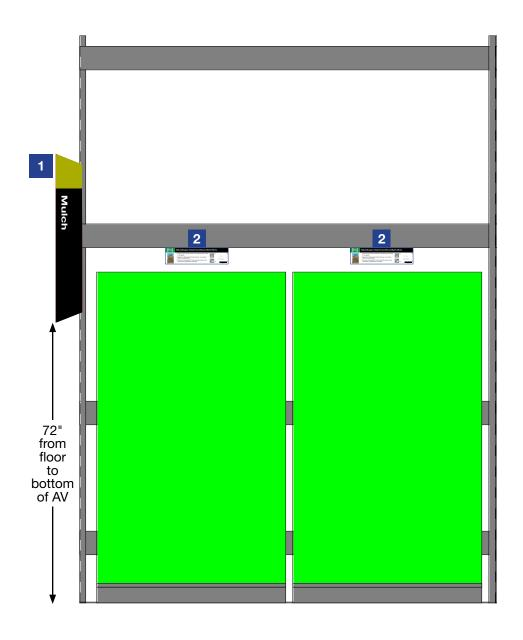
THE TOTAL

PROTOTYPICAL

Sign Planogram: Mulches Bay Name: Mulches 6.1

EFFECTIVE: Jan 20, 2015 PAGE: 1 of 12

Mulch



2



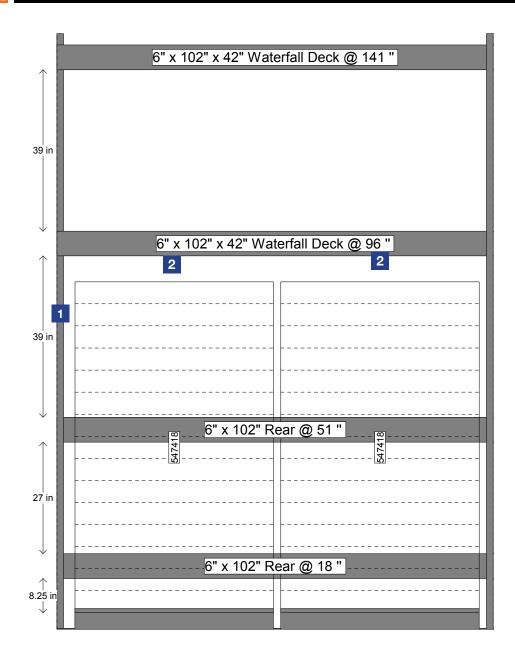
Instructions:

- [Aisle Violator] Install Aisle Violator using AV clips so bottom edge is 72" above the floor
- [Product Card] Attach hinged hang tag to bottom of beam above product and apply label to it

PROTOTYPICAL

EFFECTIVE: Jan 20, 2015 PAGE: 2 of 12

Sign Planogram: Mulches Bay Name: Mulches 6.1

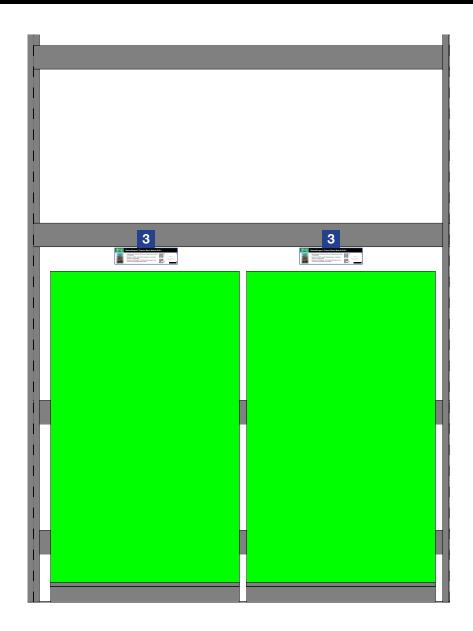


	3 - 3 - 3 -	1				
Item #	Part #	Description	Quantity	HD Article #	Hardware Requirements	How to Order
1	D28094C-AV1	Mulch AV	1	-	AV Clips	ePOP
2	D28137C-06	Scotts NatureScapes® Deep Forest Brown Mulch 56.6 L Product Card	1	1000547418	Hinged Pallet Tag	ePOP
	GA001C	AV Clips	2	-	-	ePOP
	PALLET415C.5	15" x 4" Clear Pallet Tag	2	-	-	ePOP

PROTOTYPICAL

Sign Planogram: Mulches Bay Name: Mulches 6.2

EFFECTIVE: Jan 20, 2015 PAGE: 3 of 12








Instructions:

THE TENT

PROTOTYPICAL

EFFECTIVE: Jan 20, 2015 PAGE: 4 of 12

Sign Planogram: Mulches Bay Name: Mulches 6.2

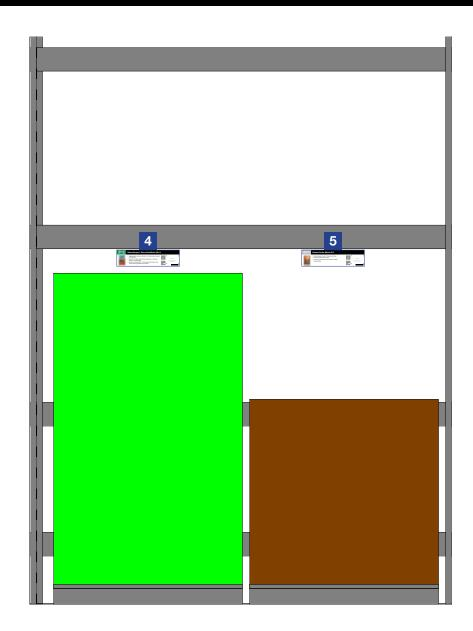


	<u> </u>	-				
Item #	Part #	Description	Quantity	HD Article #	Hardware Requirements	How to Order
3	D28137C-05	Scotts NatureScapes® Classic Black Mulch 56.6 L Product Card	1	1000153123	Hinged Pallet Tag	ePOP
	PALLET415C.5	15" x 4" Clear Pallet Tag	3	-	-	ePOP


PROTOTYPICAL

Sign Planogram: Mulches Bay Name: Mulches 6.3

EFFECTIVE: Jan 20, 2015 PAGE: 5 of 12





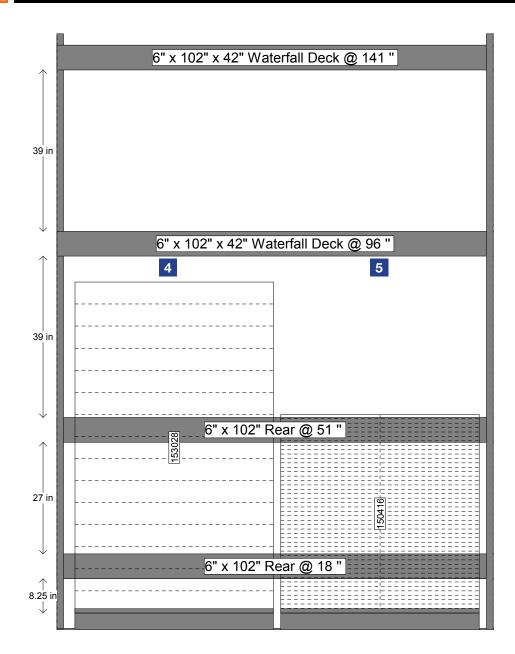


Instructions:

PROTOTYPICAL

EFFECTIVE: Jan 20, 2015 PAGE: 6 of 12

Sign Planogram: Mulches Bay Name: Mulches 6.3

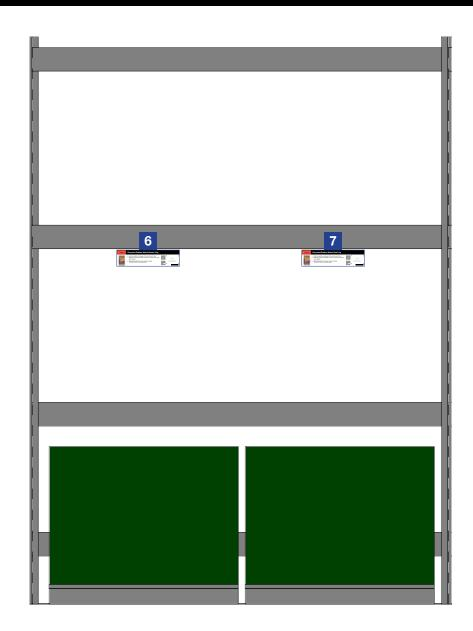


	3 - 3 - 3 -	_ · · · · · · · · · · · · · · · · · · ·				
Item #	Part #	Description	Quantity	HD Article #	Hardware Requirements	How to Order
4	D28137C-04	Scotts NatureScapes® Sierra Red Mulch 56.6 L Product Card	1	1000153028	Hinged Pallet Tag	ePOP
5	D28137C-20	Premier Natural Cedar Mulch 56 L Product Card	1	1000150416	Hinged Pallet Tag	ePOP
	PALLET415C.5	15" x 4" Clear Pallet Tag	2	-	-	ePOP

PROTOTYPICAL

EFFECTIVE:Jan 20, 2015 **PAGE:**7 of 12

Sign Planogram: Mulches Bay Name: Mulches 6.4







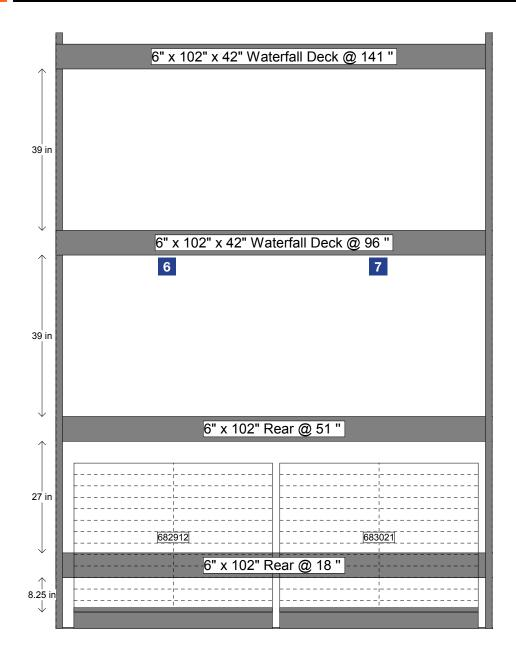
Instructions:

TO THE

PROTOTYPICAL

EFFECTIVE: Jan 20, 2015 PAGE: 8 of 12

Sign Planogram: Mulches Bay Name: Mulches 6.4

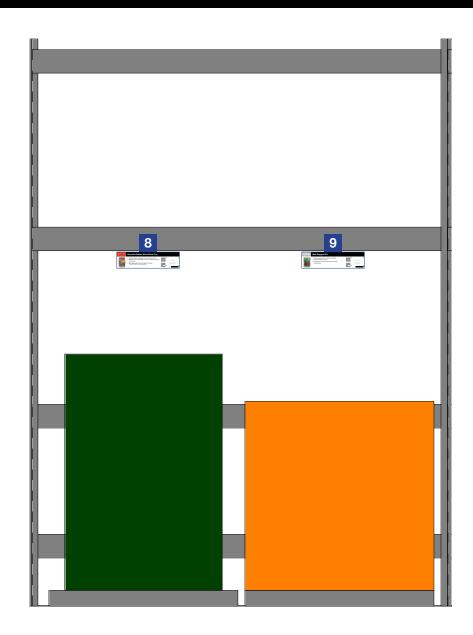


	,	_ · · · · · · · · · · · · · · · · · · ·				
Item #	Part #	Description	Quantity	HD Article #	Hardware Requirements	How to Order
6	D28137C-01	Vigoro Recycled Rubber Mulch Brown 9 kg Product Card	1	1000682912	Hinged Pallet Tag	ePOP
7	D28137C-02	Vigoro Recycled Rubber Mulch Red 9 kg Product Card	1	1000683021	Hinged Pallet Tag	ePOP
	PALLET415C.5	15" x 4" Clear Pallet Tag	2	-	-	ePOP

III AT

PROTOTYPICAL

Sign Planogram: Mulches Bay Name: Mulches 6.5 EFFECTIVE: Jan 20, 2015 PAGE: 9 of 12







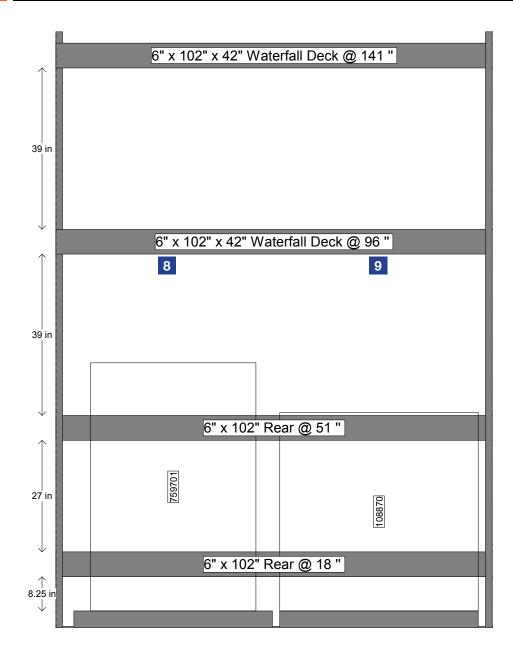
Instructions:

TO THE

PROTOTYPICAL

EFFECTIVE: Jan 20, 2015 **PAGE:** 10 of 12

Sign Planogram: Mulches Bay Name: Mulches 6.5




	- 3 - 3 -	_ · · · · · · · · · · · · · · · · · · ·				
Item #	Part #	Description	Quantity	HD Article #	Hardware Requirements	How to Order
8	D28137C-03	Vigoro Recycled Rubber Mulch Black 9 kg Product Card	1	1000759701	Hinged Pallet Tag	ePOP
9	D28137C-18	Premier Bark Nuggets 56 L Product Card	1	1000108870	Hinged Pallet Tag	ePOP
	PALLET415C.5	15" x 4" Clear Pallet Tag	2	-	-	ePOP

PROTOTYPICAL

Sign Planogram: Mulches Bay Name: Mulches 6.6

EFFECTIVE: Jan 20, 2015 PAGE: 11 of 12



10

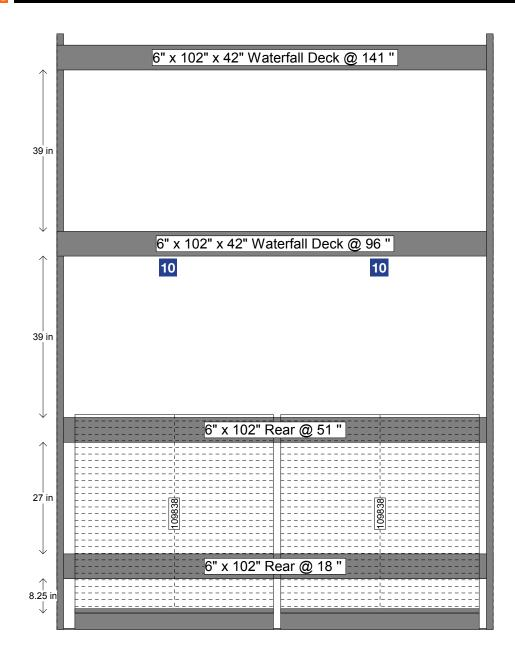


Instructions:

PROTOTYPICAL

EFFECTIVE: Jan 20, 2015 **PAGE:** 12 of 12

Sign Planogram: Mulches Bay Name: Mulches 6.6



	<u> </u>	-				
Item #	Part #	Description	Quantity	HD Article #	Hardware Requirements	How to Order
10	D28137C-19	Premier Bark Mini Nuggets 56 L Product Card	2	1000109838	Hinged Pallet Tag	ePOP
	PALLET415C.5	15" x 4" Clear Pallet Tag	2	-	-	ePOP